





INVESTORS & ANALYST PRESENTATION 2020 FINANCIAL RESULTS

MARCH 2021

The information set out in this presentation and provided in the discussion subsequent thereto does not constitute an offer, an agreement, or a solicitation of an offer to buy or sell securities. It is solely for use at an investor presentation and is provided as information only. This presentation has been prepared by, and is the sole responsibility of, Kuwait Real Estate Co. (AQARAT). The information herein may be amended and supplemented and may not as such be relied upon for the purpose of entering into any transaction.

DISCLAIMER

This presentation may not be reproduced, distributed or transmitted without the Company's prior written consent. All projections, valuations and statistical analyses are provided to assist the recipient in the evaluation of the matters described herein. They may be based on subjective assessments and assumptions and may use one among alternative methodologies that produce different results and therefore should not be relied upon as an accurate prediction of future performance. AQARAT is under no obligation to update the information contained herein. No person shall have any right of action against the Company or any other person in relation to the accuracy or completeness of the information contained in this presentation. No person is authorized to give any information or to make any representation not contained in and not consistent with this presentation, and if given or made, such information or representation must not be relied upon as having been authorized by or on behalf of the Company.

Certain statements in this presentation may constitute forward-looking statements. These statements reflect the Company's expectations and are subject to risks and uncertainties that may cause actual results to differ materially and may adversely affect the outcome and financial effects of the plans described herein. You are cautioned not to rely on such forward-looking statements. The company does not assume any obligation to update its view of such risks and uncertainties or to publicly announce the result of any revisions to the forward-looking statements made herein.



Overview

Strategy

Business Overview

Financial Performance

掚

03

04

01

02



SECTION 1

OVERVIEW

- AQARAT (Kuwait Real Estate Company K.P.S.C), a leading Real Estate development and investment company.
- Established in 1972 and is the first real
 estate company to be listed on the Kuwait
 Stock Exchange (Boursa Kuwait) in 1984.
- Over 49 years in the field of Real Estate investment and development locally and internationally.
- As a leading integrated real estate
 services provider, AQARAT offers its
 clients a comprehensive range of high
 quality professional real estate services in
 the residential, retail, commercial and
 hospitality services sectors.
- AQARAT provides in depth local expertise along with a truly global presence and a proven reputation for delivering results.







Strength

- KWD 230 million in real estate assets



Market Cap over KWD
 100 million



Employees

 Over 110 dedication professional employees with varied, diversified backgrounds

Diversified

 Core asset base in Kuwait but well diversified in the region and globally



Agile

Effectively weathered the COVID 19 pandemic through quick action to minimize impacts

AQARAT- OVERVIEW



- Real Estate assets of KD 230 million
- AQARAT's Capital is KD 94.7 million.
- AQARAT's Market Capitalization as of December 31st 2020 was KD 101,168,061
- Although its asset base is concentrated in Kuwait, AQARAT has core assets in the UAE and the US and is seeking to increase its international exposure.
- AQARAT effectively weathered the financial crises and emerged as a stronger entity.
- The major shareholders of the company add to its reach and strength.
- The cornerstone of AQARAT's success are the 111 professional employees based in Kuwait.

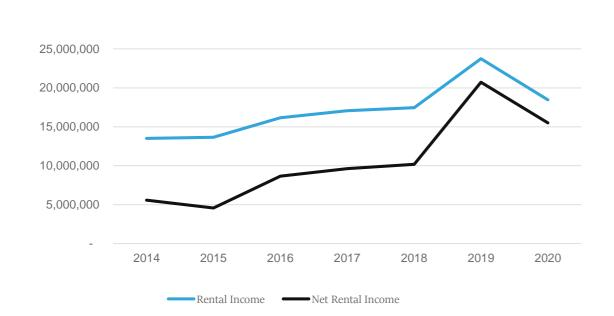
AQARAT- OVERVIEW

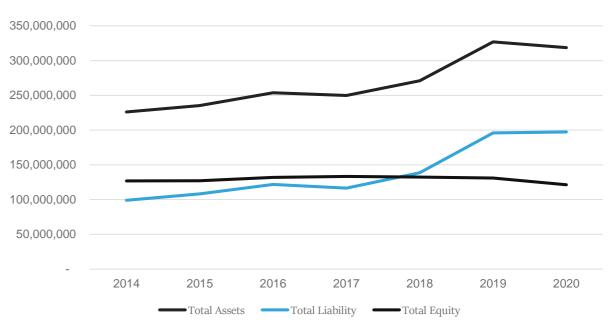


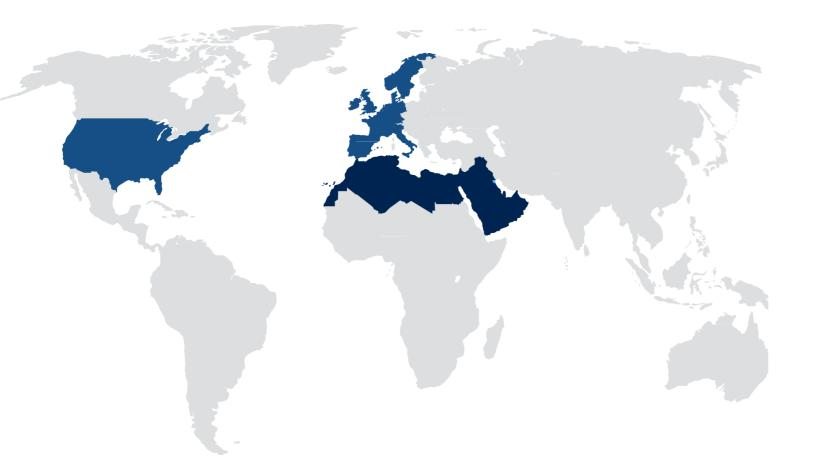
Kuwaiti Dinars	2018	2019	2020
Rental Income	17.5 Million	23.7 Million	18.5 Million
Net Rental Income	10.1 Million	20.7 Million	15.5 Million
Net Income	6.7 Million	7.0 Million	3.6 Million
Total Assets	270.9 Million	326.9 Million	318.5 Million
Total Liabilities	138.6 Million	195.9 Million	197.2 Million
Total Equity	132.3 Million	131.0 Million	121.2 Million
EPS	7.4	8.26	4.10
ROE	5.10%	5.38%	2.94%
ROA	2.49%	2.16%	1.12%

AQARAT- OVERVIEW









REGION	VALUE KD
KUWAIT	220.1 Million
MENA	38 Million
USA	21 Million
Europe	6.1 Million

SECTION 2

STRATEGY



Consistent Operational Income

 Enhance current rental & operational income and profitability through maintaining and enhancing the quality of assets.

Opportunistic
Development &
Acquisitions

- Capitalize on development expertise to benefit from opportunities.
- Acquisition of strategic land parcels/ properties

Joint Ventures & Partnerships

 Form Strategic Partnerships and JV's to enhance efficiency and mitigate risks

SECTION 3

BUSINESS OVERVIEW

AQARAT- BUSINESS OVERVIEW



Income Yielding Portfolio

	Q4 2020	Q3 2020	2020	2019
Rental Income	3,303,694	5,193,701	18,466,440	23,735,949
Operating Expense	(1,292,506)	(335,870)	(2,952,279)	(3,020,742)
Net Rental Income	2,011,188	4,857,831	15,514,161	20,715,207
Aggregate Occupancy	88.86%	89.52%	89.75%	91.58%

- In 2020, AQARAT total income producing portfolio generating an income of KD18.5 million compared to KD23.7 million in 2019 representing a decrease of 22%.
- In comparison to Q3 2020, Q4 2020 Rental Income marked a decrease of 36.9%.
- Kuwait Portfolio Occupancy for the year 2020 averaged 89.75%
- Non-hospitality International Portfolio Occupancy for the year 2020 averaged 96%

AQARAT- BUSINESS OVERVIEW



Kuwait Portfolio

- The real estate market in general was impacted negatively as with others sectors by the wide and rapid spread of COVID-19.
- The Government forced the closure of many businesses and commercial centers staring from March 2020 with some sectors still
 closed which had an adverse effect on business.
- In response to the State imposed restrictions and in an aim to partially relief tenants from the growing burdens associated with the closure, discounts and waivers were given to commercial and office properties tenants.
- The residential properties in AQARAT Portfolio were resilient to COVID-19 measures.
- Financially, the discounts and waivers offered to tenants is partially offset by the government waiver of fees on BOT Properties, which constitute the majority of AQARAT's Commercial Properties.

AQARAT KEY PROPERTIES- KUWAIT



Since its inception in 1972, AQARAT has been a pioneer in developing and advancing public-private partnerships. In fact, the first BOT ever in existence in Kuwait, Souk Al-Kuwait, was conceived of and developed by AQARAT more than four decades ago. The two properties feature commercial and car parking building located in the busy area of the Kuwait Stock Exchange and the banking center of Kuwait City. The buildings have three main components- a multi level car park, offices as well as a retail area.





Key Figures

Floors

Total Built Up Area

Units	35
Floors	
Total Rentable	8,676
Total Built Up Area	13,988

ARABELLA

Located adjacent to The Palms and SAS hotels on the Al-Bidaa coast strip, Arabella features over 13,000 square meters of dining and entertainment options, with 36 indoor/outdoor units to serve as restaurants, cafes and more. Currently the property is being partially redeveloped to include a 192 key hotel.



AQARAT KEY PROPERTIES- INTERNATIONAL

Key Figures

Hotel Keys Floors 27 June

2011

Key Figures

8

1904

February

2019

Hotel Keys

Renovation

Floors

Completion

YOTEL NEW YORK

The Yotel development consists of 668 rooms in the heart of Manhattan, New York City. The flagship property is designed features 12,000 sqft of dynamic and flexible space known as the Sky Lobby, and the largest outside terrace space featuring a restaurant, lounges, a terrace, exercise room etc. The hotel's 668 rooms offer a beautifully designed space in which to relax, refresh, connect and sleep.

944 MARKET STREET- SAN FRANCISCO

This office space is located at 944 Market St., San Francisco, CA. Originally built in 1907, this magnificent building features approximately 45,000 square feet of space on eight stories. This is an ideal opportunity for tenants looking to rent in San Francisco's emerging Mid-Market district.

Key Figures

Square Feet	47,000
Office SQF	39,000
Retail SQF	8,000
Completion	1907
Renovated	2012

Key Figures

Units	86
Beds	28

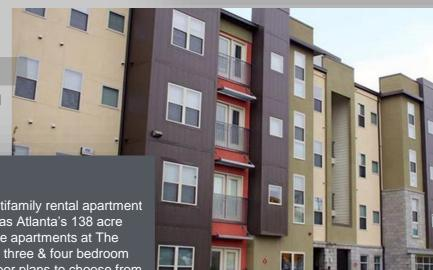
YOTEL SAN FRANCISCO

YOTEL San Francisco is the brand's first adaptive re-use office conversion project. Constructed in 1905, the Grant Building is one of three that survived both the 1906 and 1989 earthquakes in San Francisco. Blending the old and new, YOTEL incorporated tech-forward amenities such as self-check-in kiosks, whilst also maintaining the building's historic charm, incorporating many original features into the hotel design, from exposed brick walls to arched windows and its original marble staircase. The property has 203 rooms (or cabins as they are known at YOTEL), each with distinct floor plans to accommodate the building's original layout and frame.

Units	86
Beds	28

FLATS ATLANTIC STATION

The Flats Atlantic Station is a 86 unit, 281 bed multifamily rental apartment located close to several major universities as well as Atlanta's 138 acre mixed use development – Atlantic Station. All of the apartments at The Flats come fully furnished. The building offers two, three & four bedroom student apartments with a variety of layouts and floor plans to choose from.



AQARAT GLOBAL PORTFOLIO UPDATE



YOTEL SAN FRANCISCO

- Due to the ongoing global pandemic, the asset closed in March of 2020 in line with its competitive set in the immediate surrounding area.
- Fixed costs were reduced by 75% as staffing was cut to essential staff only at the beginning of the closure.
- Current restrictions in the San Francisco area remain in place with regard to hotel stays, severely limiting the ability of the hotel to operate in a profitable manner.
- We anticipate a full reopening of the hotel, depending on conditions at the time, towards the end of the 2nd quarter of this year





YOTEL NEW YORK

- Due to the pandemic, the hotel was closed to the public from March 2020 until the end of the year
- The hotel was able to lease our a portion of its inventory, approximately 200 rooms, for a period of three months to first responders dealing with the pandemic in NYC
- Staffing was immediately reduced to essential personnel only, and fixed costs were slashed a bare minimum
- The hotel was able to reopen in January and is currently beginning to see pick up in bookings towards the middle of the year

HELLYER

- The 160,000 square foot office property located in San Jose, CA was unaffected by the pandemic
- The building tenant, Cobham Inc, a British defense manufacturer has remained current on all lease payments



AQARAT GLOBAL PORTFOLIO UPDATE



THE FLATS ATLANTIC STATION

- The 281-bed student housing property, located in Atlanta, Ga. experienced some advise affects due to the pandemic
- While historically occupancy rates hovered around 97%, the pandemic saw occupancy drop to 70% due to university closures in the surrounding area
- A number of measures were taken to stabilize the property including providing non-cash incentives for students to renew leases as well as opening up the rental pool to non university students.
- As of December, the occupancy level had reached 88% and leasing for the upcoming school year remains strong





944 MARKET STREET

- The San Francisco office market has been severely affected by the ongoing effects of COVID 19
- While the current tenants have caught up on rent payments, some flexibility was provided by the company during the year to allow one major tenant to differ rental payments by three months. On the other hand, the two vacate floors failed to find tenants during the year due to the complete lock down that was enforced in the San Francisco area
- Signs are pointing to renewed interest from potential tenants recently as a long awaited IKEA super store is set to open immediately across the street from the property,, allowing the property to Gardner interest from corporate retail tenants that covet the proximity.

LA FRONTERA

- The 97,311 square foot office property located in Austin, TX was unaffected by the pandemic
- The building tenants remained current on all lease payments and did not seek rent relief



AQARAT NEW DEVELOPMENT SUMMARY



ARABELLA HOTEL

Aqarat's development team in currently in the planning stages of the development of a new hotel located within the copmay's Arabella complex. The hotel is set to include 194 hotel keys and a state of the art gym and beach club

Key Figures

Floors	5
Rooms	192
Total Built Up Area	15,692
Completion	14 months



Key Figures

Hotel Keys	213
YotelPAD Condos	233
Total Development Cost	USD 132 million
Total Condo Sell Out	USD 81 million
Anticipated Stabilized Hotel Value	USD 75 million

YOTEL MIAMI

The project consists of a 49-story LEED Silver building containing 213 Yotel Miami hotel rooms and approximately 233 YotelPAD condominium residences. Both the YOTEL Miami Hotel and the YotelPAD Condominium Residences are accessed at ground level through separate lobbies and elevator banks. The building will include three Passenger elevators serving the hotel, two Passenger elevators serving the condominium residences, and 2 service elevators.

AQARAT NEW DEVELOPMENT SUMMARY





BLOCK 107 EXPANSION-RIGGAE

In addition to the above mentioned tower, the development team is also in the initial stages of planning a residential development adjacent to Building 107, in Riggae. The tower will consist of approximately 68 units, and encompass approximately 7,800 square meters of rentable area. The tower has been completed as of end of 2020

Key Figures	
Units	68
Floors	17
Typical Floor	650 SQM
Total Rentable Area	7,800
Total Built Up Area	14,000 SQM

Total Construction Cost



DOMUS

A state-of-the-art, staff housing accommodation located within close proximity to several of Dubai's major tourism hubs. The intent is to court a variety of hospitality companies with staff housing needs located within a 25 minute radius of the site. The overall project will eventually consist of over 392,000 square feet of built up area of which 233,000 square feet of rentable area, eventually housing over 2,000 hospitality staff of varying employment levels. The project seeks to create a sense of community where hospitality professionals within several disciplines from various hotel flags and other hospitality related companies.

Key Figures

Туре	Hospitality Staffing
Units	102 units per building
BUA	394,000 Square Feet
Net Rentable Area	233,000 Square Feet
Construction Cost	AED 300,000,000

SECTION 1

FINANCIAL HIGHLIGHTS

AQARAT- FINANCIAL PERFORMANCE



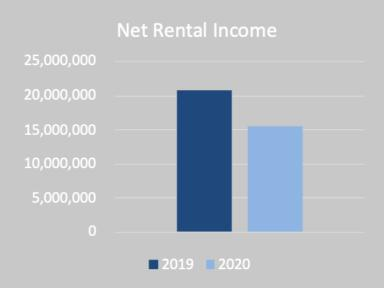
Financ	ial Data	2019	2020	% change
Real Estate Rental Income		23,735,949	18,466,440	-22%
Net Rental Income		20,715,207	15,514,161	-25%
Income before KFAS		7,590,117	4,062,429	-46%
Finance cost		(8,071,661)	(6,167,514)	-24%
Net Income		7,045,605	3,567,703	-49%
EPS		8.26	4.10	-50%
CURREN	IT ASSETS	59,337,353	47,077,782	-21%
Total Assets		326,923,134	318,552,856	-3%
CURRENT	LIABILITIES	31,285,973	31,795,237	2%
Total Liabilities		195,914,332	197,295,186	1%
	Borrowings	133,361,217	141,594,328	6%
Debt	Borrowings (short term)	5,768,622	3,346,231	-42%
	Due to bank	4,343,793	4,448,934	2%
Total Debt		143,473,632	149,389,493	4%
Share Capital		94,736,506	94,736,506	0%
Total Equity		131,008,802	121,257,670	-7%
BV per fils		0.138	0.128	-7%

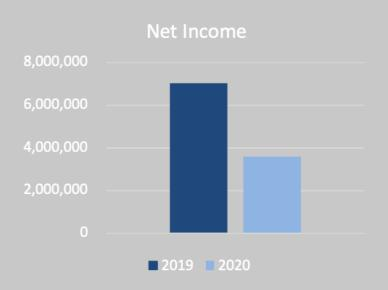
AQARAT FINANCIAL PERFORMANCE



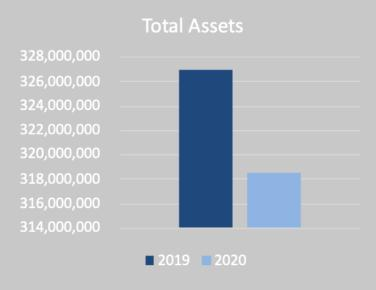
Income

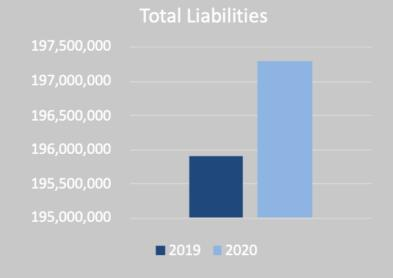






Assets & Liabilities



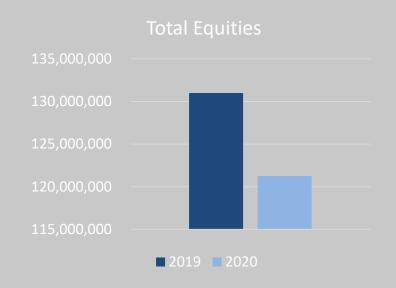




AQARAT FINANCIAL PERFORMANCE



Equity







Earnings Per Share





QUESTIONS



For Further Information Please Contact

Investor.Relations@aqarat.com.kw

1828999





Kuwait Real Estate Company K.P.S.C. (AQARAT)

Darwazat Abdul Raza`k Street Souk Al Kuwait Building Block B, 8th Floor

Kuwait

Tel:+965 1828 999

Fax:+965 2241 8154

Website: www.aqarat.com.kw

Email info@aqarat.com.kw